Musashino City

Handbook for sorting waste ECO BOOK

How to put out waste	1
Burnables	2
Non-burnables	3
Recyclable used paper	4
Recyclable old clothes/ Recyclable plastic containers and packaging	5
PET bottles/Bottles/Cans	6
Hazardous waste	7
Bulky waste/Business waste	8
For items that can't be collected	9
	Burnables Non-burnables Recyclable used paper Recyclable old clothes/ Recyclable plastic containers and packaging PET bottles/Bottles/Cans

Contact us about waste

Refuse Management Section, Musashino City 3-1-5, Midori-cho, Musashino-shi, Tokyo, 180-0012 20 0422-60-1802 (Office hours: Monday to Friday 8:30 a.m.-5:15 p.m.)

E-mail: SEC-GOMITAISAKU@city.musashino.lg.jp Closed on Saturday, Sunday, National holidays, December 29-January 3

How to put out waste

Musashino city collects waste house-to-house

If you move to a detached house or change the location of the point where waste is put out on the premises, you'll need to submit the "Waste Collection Notification Form".

The "Waste Collection Notification Form" is available for download on the city's website and is also available at the Refuse Management Section and City Branch Offices.

Please submit it to the Refuse Management Section after filling in the necessary information. You can also submit it by mail or fax.

	in a beau			and the second second
	2044	18/8		Smithals
	+66+			400. 0000
			-	ADDER FORM
	100	and the second	- de campone de	And the Address of th
-11	2.7	11		- 10 D
214				
125	AGO DOUBY			
Π.	Annan ben	110	1044	1100
. 87	CONTRACT OF A	1. A. A.	1008-000	
. 11			244	
1.244		1.11.11.11.11.11.11.11.11.11.11.11.11.1		0.000
1000	Stat Incomence	OLD ROUGHLAND		
10	Trendstrings	1111-00-0010-015	-0.52.5	And American State States
164				the law out
				Contractor of the last
				Bard
				10.0 mg-140 10.
				and in the state of the
			1	
				- Internet
				ST.
1				BOTH DESIGNATION
		10 10 IF (BUL)	and shares	
		Contract of the local division of the local		
	8-16			
		the cases a	ALF	

Waste Collection Notification Form



Detached houses

Please put out waste and recyclables in front of your home along the street on the premises.

Apart Please r

Apartment buildings

Please put out waste and recyclables in the area designated for the apartment.

Household waste disposal bags

This bag is for both Burnables and Non-burnables. Please put them out on the designated days after separating them. One set contains 10 bags.



One set for 100 yen

 $45L \rightarrow \text{one set for } 2500 \text{ yen}$



One set for 200 yen





One set for 400 yen

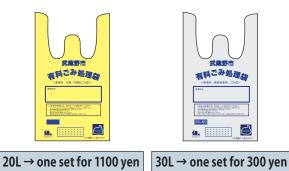
One set for 800 yen

Business waste disposal bags

Volunteer bags

Hazardous waste bags

This bag is for people who run a business.



This bag is for people who voluntarily clean the streets. Separate bags for Burnables and Non-burnables waste.



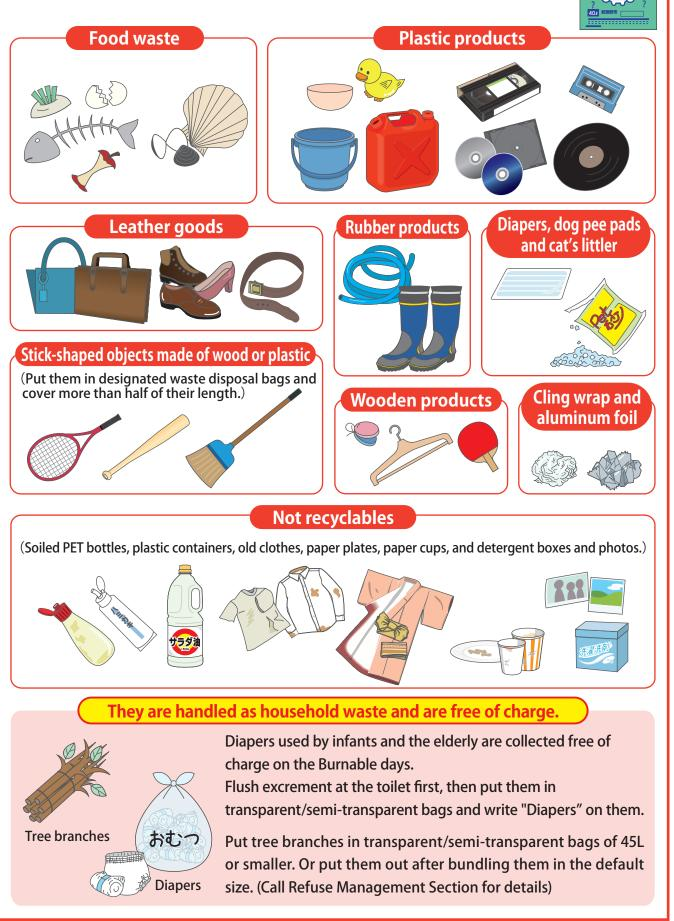
Available at Refuse Management Section, Information Desk at the City Hall, City Branch Offices, and Community Centers.



1

Burnables

Put them out in a designated waste disposal bag with the opening firmly tied.





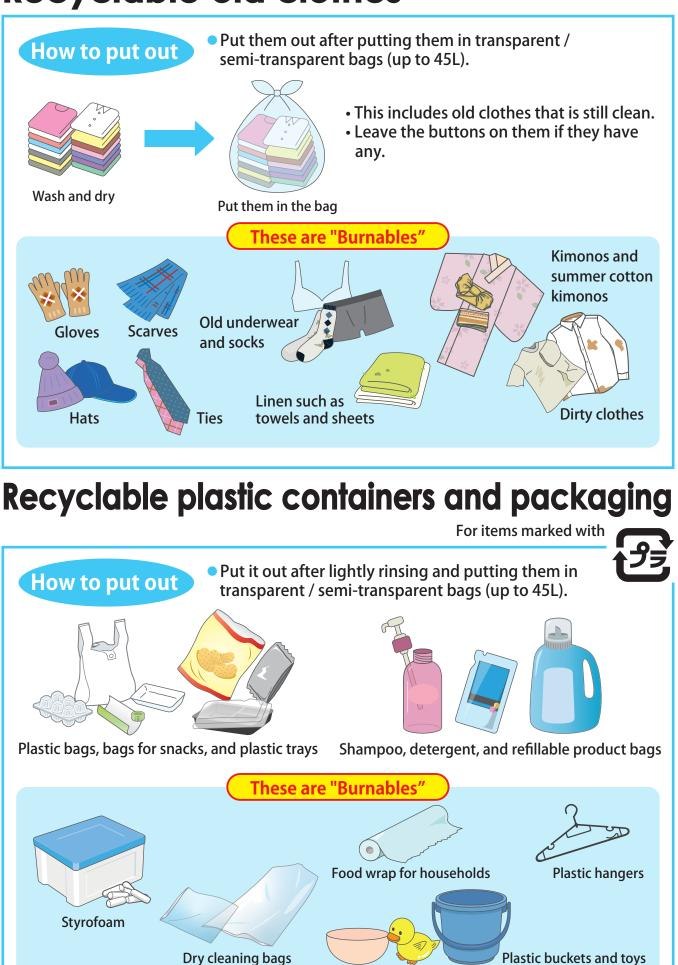
Non-burnables



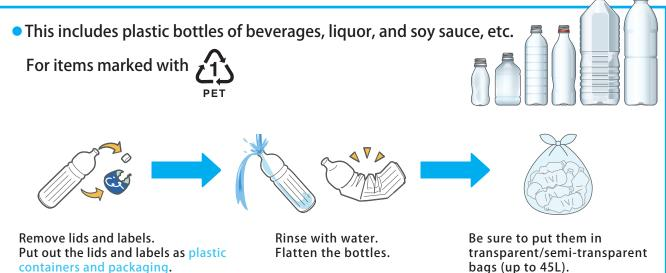
Recyclable used paper



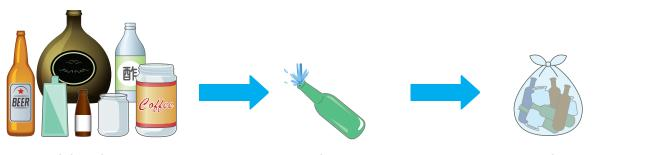
Recyclable old clothes



PET bottles



Bottles



Remove lids and stoppers. Metal lids go to "Non-burnables". Corks go to "Burnables". Plastic lids go to "Plastic containers and packaging". Rinse with water. Any bottles that aren't emptied won't be collected. Be sure to put them in transparent/semi-transparent bags (up to 45L).

Soiled bottles and cosmetic bottles are "Non-burnables".





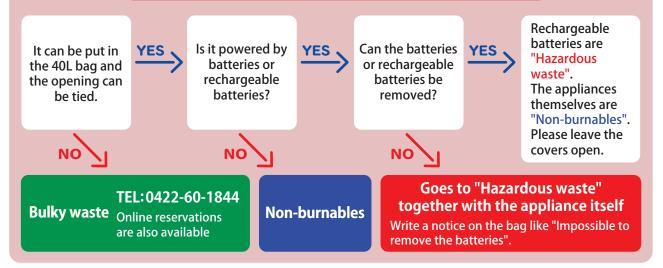
Mercury manometers and thermometers



Small rechargeable home appliances

The flowchart for sorting small home appliances





7

Bulky waste

What is bulky waste...?

Waste that sticks out of the 40L designated waste disposal bag due to its size.

Examples

Beds (single, semi-double, double, king, and queen size), tables, chairs, electric fans, vacuum cleaners, bicycles, closets, painted shelves, cupboards, iron dumbbells, barbells, dumbbells, oil stoves, health appliances

How to get your bulky waste collected

Step1

Call the Reception Center for Bulky waste.

Tell the operators about the size(height, width, depth) and quantity. Then they'll inform you of the collection date and cost.

Step2

Buy the ticket at supermarkets and convenience stores in Musashino city.

Reservation: Reception Center for Bulky waste (English available)

☎ 0422-60-1844 Open: 8:30 to 19:00

Business days: Weekdays, Saturdays and public holidays (Closed on Sundays)

Please make a reservation before you put out bulky waste.

Step3

Attach the disposal ticket somewhere noticeable on the bulky waste. Put it out at the designated area by 9 o'clock in the morning.

- For any changes or cancellations Call the Reception Center for Bulky waste by the day before the collection date.
- Be sure to put out the bulky waste by 9 o'clock in the morning.
- Bulky waste will be charged. (Required minimum 1,000 yen)
- Business bulky waste won't be collected.

Business waste (from stores or companies)

The city will collect the waste under the three conditions listed below:

Turn in the Waste Collection Notification Form.

- **1** Put it out by 9 o'clock in the morning
- 2 It's not more than 10 kg of waste on average for one day
- ③ The premises has enough space for a location where waste is to be put out

Please ask waste collectors if you can't meet these conditions or when you want to temporarily put out large amounts of waste.

Burnables and Non-burnables

Use the designated yellow disposal bags



Recyclables

- (bottles, cans, used paper, old clothes, PET bottles, plastic)
- Use the designated transparent disposal bags



Hazardous waste

(batteries, rechargeable batteries, spray cans, fluorescent tubes, and others)

waste collectors information

Put in transparent / semi-transparent bags



For items that can't be collected

